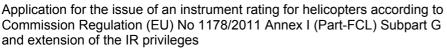


Application for the issue of an instrument rating for helicopters according to Commission Regulation (EU) No 1178/2011 Annex I (Part-FCL) Subpart G and extension of the IR privileges

Please fill in the framed fields of the form, sign it and send it together with attachments to:

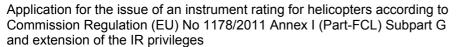
AUSTRO CONTROL GmbH, Aviation Agency, Department LSA/PEL/Licencing, Wagramer Straße 19, 1220 Vienna, Austria

1 Type of application					
apply for the					
issue of an instrument rating for single-engine helicopters					
issue of an instrument rating for multi-engine helicopters					
extension of the privileges of the instrument rating form sir	ngle- to multi-e	engine helicopters			
according to Commission Regulation (EU) No 1178/2011 Annex I (Part-FCL) Appendix 6 B.					
2 Applicant					
APPLICANT'S LICENCE NUMBER:					
Title First Name	Last Name				
Street	Place	<u> </u>	Postal	Country	
Telephone Fax	E-Mail				
Date of Birth Place of Birth		Citizenship			
Place Date Signature of Applicant					
3 Invoice accepted by / to be sent to					
the applicant the company					
Company (name/address)	Signature				
4 Confirmation of the theoretical training by the ATC					
From (Date) Until (Date) Head of Training (N			ATO (Ann	roval Number)	
Trem (Bate)	iamo)		(1, pp	ioval Hamber)	
	Signature of	Head of Training ar	nd Seal o	of ATO	
The Head of Training confirms that the training was performed in compliance with the provisions of Part-FCL and the approved training					
manuals, and that the applicant possesses all relevant theoretical knowledge to take the theoretical examination.					
Š					
5 Confirmation of the successfully passed theoretical examination (to be filled in by the competent authority ACG)					
Name and Signature of the responsible Official	Date and Se	al of the competent	Authority	/	





APPLICANT'S LICENCE NUMBER: Confirmation of the flight training by the ATO From (Date) Until (Date) Head of Training (Name) ATO (Approval Number) Signature of Head of Training and Seal of ATO The Head of Training confirms that the training has been performed in compliance with Part-FCL and the approved training manuals, and that the applicant possesses all relevant knowledge and skills to take the skill test on the following Class/Type: Summary of the ATO of knowledge and flight experience before the skill test is taken Pre-entry requirements 1 2/IR valid until: a) Medical certificate date of issue: b) Radiotelephony licence (incl. IR privileges) passed (date): c) Language Proficiency min. Level 4 English d) Night qualification completed date of licence entry: e) Flight experience as PIC on cross-country flights on min. 50 hours: aeroplanes, helicopters or TMGs min. 10 hours: thereof in the relevant aircraft category Training for the initial issue of an instrument rating for single-engine helicopters min 50 hours: f) Number of hours IR flight instruction max. 20 hours: f.i) thereof in an FNPT I (H) or (A) or in an aeroplane, approved for this course, or max. 35 hours: f.ii) thereof in a helicopter FTD 2/3, FNPT II/III or FFS min. 10 hours: f.iii) thereof in an IFR-certificated helicopter Training for the initial issue of an instrument rating for multi-engine helicopters min. 55 hours: g) Number of hours IR flight instruction max. 20 hours: g.i) thereof in an FNPT I (H) or (A) or in an aeroplane, approved for this course, or max 40 hours: g.ii) thereof in a helicopter FTD 2/3, FNPT II/III or FFS min. 10 hours: g.iii) thereof in an IFR-certificated multi-engine helicopter



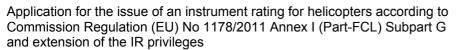


laining for the extension of an instrument rating from single to multi-engine helicopters					
g) Number of hours IR flight instruction	min. 5 hours:				
thereof in an FFS, FTD 2/3 or FNPT II/III	max. 3 hours:				
Credits according to Part-FCL Appendix 6 B.					
h) Holder of a PPL(H) licence incl. helicopter night rating	(total amount of instrument time with instructor reduced by max. 5 hours) hours:				
i) Holder of a CPL(H) licence	(total amount of instrument time with instructor reduced by max. 5 hours) hours:				
j) Holder of an IR(A)	Training course reduced to (min. 10 hours):				
8 Attachments (Please attach, if not specified different	ently, copies of the listed documents to the application.)				
Medical certificate					
Pilot logbook (relevant pages)					
Radiotelephony licence					

• Protocol of the language proficiency examination (if not already submitted by LPE)

· Confirmation of payment of the examination fee

duct of the s	skill test								
Applicant First Name		Last Name		Licence Number		1			
First Name			Last N	lame		Examiner Number Seat occupied		ed	
Aircraft Type/Variant			Registration						
Type/Varian	ıt		FSTD-ID FSTD Operator/Location		า				
Date of Test	t		Time	on Controls		# Landings		# Approach	es
Block-off	Departure	Destin	ation	Block-on	Leg #2	Block-off	Departure	Destination	Block-on
					(ii applicabic)				
	First Name First Name Type/Varian Type/Varian Date of Tes	First Name Type/Variant Type/Variant Date of Test	First Name First Name Type/Variant Type/Variant Date of Test	First Name Last N First Name Last N Type/Variant Regis Type/Variant FSTD Date of Test Time	First Name Last Name First Name Last Name Type/Variant Registration Type/Variant FSTD-ID Date of Test Time on Controls	First Name Last Name First Name Last Name Type/Variant Registration Type/Variant FSTD-ID Date of Test Time on Controls	First Name Last Name Last Name Examiner Name Type/Variant Registration Type/Variant FSTD-ID FSTD Oper Date of Test Time on Controls # Landings Block-off Departure Destination Block-on Leg #2 Block-off	First Name Last Name Examiner Number Type/Variant Registration Type/Variant FSTD-ID FSTD Operator/Location Date of Test Time on Controls # Landings Block-off Departure Destination Block-on Leg #2 Block-off Departure	First Name Last Name Examiner Number Seat occupi Type/Variant Registration Type/Variant FSTD-ID FSTD Operator/Location Date of Test Time on Controls # Landings # Approache Block-off Departure Destination Block-on Leg #2 Block-off Departure Destination





APPII	CANT'S	LICENCE	NUMBER:	
\neg \cup \cup \cup	$\cup \cap \cap \cup$			

10 Skill test report

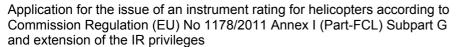
	CION 1 - DEPARTURE checklist, airmanship, anti-icing/de-icing procedures, etc., apply in all sections	1 st attempt	2 nd attempt
а	Use of flight manual (or equivalent) especially aircraft performance calculation, mass and balance		
b	Use of Air Traffic Services document, weather document		
С	Preparation of ATC flight plan, IFR flight plan/log		
d	Identification of the required navaids for departure, arrival and approach procedures		
е	Pre-flight inspection		
f	Weather Minima		
g	Taxiing/Air taxy in compliance with ATC or instructions of instructor		
h	PBN departure (if applicable): - Check that the correct procedure has been loaded in the navigation system; and - Cross-check between the navigation system display and the departure chart.		
j	Pre-take-off briefing, procedures and checks		
k	Transition to instrument flight		
i	Instrument departure procedures, including PBN prodecures		
SECT	ION 2 - GENERAL HANDLING	1 st attempt	2 nd attempt
а	Control of the helicopter by reference solely to instruments, including:		
b	Climbing and descending turns with sustained Rate 1 turn		
С	Recoveries from unusual attitudes, including sustained 30° bank turns and steep descending turns		
SECT	ION 3 - EN-ROUTE-IFR-PROCEDURES	1 st attempt	2 nd attempt
а	Tracking, including interception, e.g. NDB, VOR, RNAV		
b	Use of radio aids		
С	Level flight, control of heading, altitude and airspeed, power setting		
	Level flight, control of heading, altitude and airspeed, power setting Altimeter settings		
С			
c d	Altimeter settings		
c d	Altimeter settings Timing and revision of ETAs		





APPLICANT'S LICENCE NUMBER:

SECT	ION 3a - ARRIVAL PROCEDURES	1 st attempt	2 nd attempt
а	Setting and checking of navigational aids, if applicable		
b	Arrival procedures, altimeter checks		
С	Altitude and speed constraints, if applicable		
d	PBN arrival (if applicable): - Check that the correct procedure has been loaded in the navigation system; and - Cross-check between the navigation system display and the arrival chart.		
SECT	ION 4 - 3D OPERATIONS (+)	1 st attempt	2 nd attempt
а	Setting and checking of navigational aids Check Vertical Path angle for RNP APCH: - Check that the correct procedure has been loaded in the navigation system; and - Cross-check between the navigation system display and the approach chart.		
р	Approach and landing briefing, including descent/approach/landing checks		
c (*)	Holding procedure		
d	Compliance with published approach procedure		
е	Approach timing		
f	Altitude, speed, heading control (stabilized approach)		
g (*)	Go-around action		
h (*)	Missed approach procedure/landing		
i	ATC liaison - compliance, R/T procedures		
SECT	ION 5 - 2D OPERATIONS (+)	1 st attempt	2 nd attempt
а	Setting and checking of navigational aids For RNP APCH: - Check that the correct procedure has been loaded in the navigation system; and - Cross-check between the navigation system display and the approach chart.		
р	Approach and landing briefing, including descent/approach/landing checks and identification of facilities		
c (*)	Holding procedure		
d	Compliance with published approach procedure		
е	Approach timing		
f	Altitude, speed, heading control (stabilised approach)		
g (*)	Go-around action		
h (*)	Missed approach procedure (*)/landing		
i	ATC liaison - compliance, R/T procedures		





APPLICANT'S LICENCE NUMBER:

This s	CION 6 - ABNORMAL AND EMERGENCY PROCEDURES section may be combined with sections 1 through 5. The test shall have regard to of the helicopter, identification of the failed engine, immediate actions (touch , follow-up actions and checks and flying accuracy, in the following situations:	1 st attempt	2 nd attempt
а	Simulated engine failure after take-off and on/during approach (**) (at a safe altitude unless carried out in an FFS or FNPT II/III, FTD 2,3)		
b	Failure of stability augmentation devices/hydraulic system (if applicable)		
С	Limited panel		
d	Autorotation and recovery to a pre-set altitude		
е	Precision approach manually without flight director (***) Precision approach manually with flight director (***)		

- (*) To be performed in Section 4 or Section 5.
- (**) Multi-engine helicopter only.
- (***) Only one item to be tested.

RESULTS OF THE TEST SECTION	IS					
"P" - passed "F" - failed	1	2	3	4	5	6
REMARKS (if any)		•	•	•		1

11 Result of the skill test		
PASSED	PARTIALLY PASSED	FAILED
Signature of Examiner		Signature of Applicant

⁽⁺⁾ To establish or maintain PBN privileges one approach in either Section 4 or Section 5 shall be an RNP APCH. Where an RNP APCH is not practicable, it shall be performed in an appropriately equipped FSTD.

Application for the issue of an instrument rating for helicopters according to Commission Regulation (EU) No 1178/2011 Annex I (Part-FCL) Subpart G and extension of the IR privileges



12 Guidelines for the conduct of the skill test

- (1) An applicant for an IR shall have received instruction on the same class or type of aircraft to be used in the test which shall be appropriately equipped for the training and testing purposes.
- (2) An applicant shall pass all the relevant sections of the skill test. If any item in a section is failed, that section is failed. Failure in more than one section will require the applicant to take the entire test again. An applicant failing only one section shall only repeat the failed section. Failure in any section of the retest, including those sections that have been passed on a previous attempt, will require the applicant to take the entire test again. All relevant sections of the skill test shall be completed within 6 months. Failure to achieve a pass in all relevant sections of the test in two attempts will require further training.
- (3) Further training may be required following a failed skill test. There is no limit to the number of skill tests that may be attempted.

CONDUCT OF THE TEST

- (4) The test is intended to simulate a practical flight. The route to be flown shall be chosen by the examiner. An essential element is the ability of the applicant to plan and conduct the flight from routine briefing material. The applicant shall undertake the flight planning and shall ensure that all equipment and documentation for the execution of the flight are on board. The duration of the flight shall be at least 1 hour.
- (5) Should the applicant choose to terminate a skill test for reasons considered inadequate by the examiner, the applicant shall retake the entire skill test. If the test is terminated for reasons considered adequate by the examiner, only those sections not completed shall be tested in a further flight.
- (6) At the discretion of the examiner, any manoeuvre or procedure of the test may be repeated once by the applicant. The examiner may stop the test at any stage if it is considered that the applicant's demonstration of flying skill requires a complete retest.
- (7) An applicant shall fly the aircraft from a position where the PIC functions can be performed and to carry out the test as if there is no other crew member. The examiner shall take no part in the operation of the aircraft, except when intervention is necessary in the interests of safety or to avoid unacceptable delay to other traffic. Responsibility for the flight shall be allocated in accordance with national regulations.
- (8) Decision heights/altitude, minimum descent heights/altitudes and missed approach point shall be determined by the applicant and agreed by the examiner.
- (9) An applicant for an IR shall indicate to the examiner the checks and duties carried out, including the identification of radio facilities. Checks shall be completed in accordance with the authorised checklist for the aircraft on which the test is being taken. During pre-flight preparation for the test the applicant is required to determine power settings and speeds. Performance data for take-off, approach and landing shall be calculated by the applicant in compliance with the operations manual or flight manual for the aircraft used.

FLIGHT TEST TOLERANCES

- (10) The applicant shall demonstrate the ability to:
 - (1) operate the aircraft within its limitations;
 - (2) complete all manoeuvres with smoothness and accuracy;
 - (3) exercise good judgement and airmanship;
 - (4) apply aeronautical knowledge; and
 - (5) maintain control of the aircraft at all times in such a manner that the successful outcome of a procedure or manoeuvre is never seriously in doubt.

Application for the issue of an instrument rating for helicopters according to Commission Regulation (EU) No 1178/2011 Annex I (Part-FCL) Subpart G and extension of the IR privileges



(11) The following limits shall apply, corrected to make allowance for turbulent conditions and the handling qualities and performance of the aircraft used.

(1) Height

(i) Generally

(ii) Starting a go-around at decision height/altitude

(iii) Minimum descent height/MAP/altitude

± 100 feet

+ 50 feet / - 0 feet

+ 50 feet / - 0 feet

(2) Tracking

(i) On radio aids

(ii) For angular deviations

(iii) 2D (LNAV) and 3D (LNAV/VNAV) "linear" lateral deviations

"linear" lateral deviations

(iv) 3D linear vertical deviations (e.g. RNP APCH (LNAV/VNAV) using BaroVNAV) $\pm 5^{\circ}$

Half scale deflection, azimuth and glide path (e.g. LPV, ILS, MLS, GLS)

cross-track error/deviation shall normally be limited to $\pm \frac{1}{2}$ the RNP value associated with the procedure. Brief deviations from this standard up to a maximum of 1 time the RNP value are allowable.

not more than - 75 feet below the vertical profile at any time, and not more than + 75 feet above the vertical profile at or below 1000 feet above aerodrome level.

(3) Heading

(i) all engines operating

± 5° ± 10°

with simulated engine failure

(4) Speed

(i) all engines operating

(ii) with simulated engine failure

± 5 knots

+ 10 knots / - 5 knots